THE RCNP INTERMEDIATE ENERGY PARTICLE ACCELERATOR COMPLEX

I. Miura, T. Yamazaki, A. Shimizu, M. Inoue, T. Saito,

K. Hosono, T. Itahashi, M. Fujiwara and M. Kondo

Research Center for Nuclear Physics, Osaka University, Osaka, Japan

An intermediate energy particle accelerator complex has been proposed as a new accelearator facility of Research Center for Nuclear Physics. This variable energy accelerator complex covers a wide energy range above the present RCNP cyclotron and acceleartes ions from proton through uranium with high intensity and good beam quality. Nuclear sound wave velocity (20MeV/amu.) will be cleared by this accelerator complex. Proton of 550 MeV are available for the Meson Factory.

The proposed facility¹⁾²⁾³⁾ consists of two ring cyclotrons, an ordinary AVF cyclotron (light ion injector) and a Wideröe type variable frequency linac (heavy ion injector). The layout of the facility is shown in Fig.1. The characteristics of the cyclotrons are given in Table 1.

The construction period of this complex can be divided into three phases. In the phase 1, the injector cyclotron and the first ring will provide energies up to 190 MeV and 56 MeV/amu for protons and light ions, respectively. The second ring is added in the phase 2, and the energy range will be extended up to 550 MeV and 118 MeV/amu for protons and light ions, respectively. Finally the injector linac will increase the energies and intensities of the heavy ions. Uranium ions will be accelerated up to 12.6 MeV/amu. Fig.2 shows expected maximum energies of this proposal on the phase 1,2 and 3 with several major projects.

For the first phase a ordinary AVF cyclotron has been proposed as a light ion injector. However, more sophisticated injector is desirable to get high intensity and high quality beams a connected sector magnet cyclotron with an axial injection and a separated sector cyclotron with a Cockcroft-Walton preinjector have been examined⁴⁾ as alternative of the ordinary AVF cyclotron. These alternative with powerful external heavy ion sources can be used as the heavy ion injector of this compoex.

The plan view of the 1st ring and the 2nd ring is shown in Fig.3. Both the ring magnets have 8 cm gaps and the Rogowski's edges. The 1st ring has four 33° radial sectors. The 2nd ring has eight spiral sectors. Variable frequency single gap cavities are used for accelerations. The maximum acceleration voltages for the 1st ring and the 2nd ring are 0.8 MV/turn and 2 MV/turn, respectively. The turn separations at the extraction radii are 8 mm and 5 mm for the 1st ring and the 2nd ring, respectively. Each injection system of the rings consists of magnetic injection shim and electrostatic

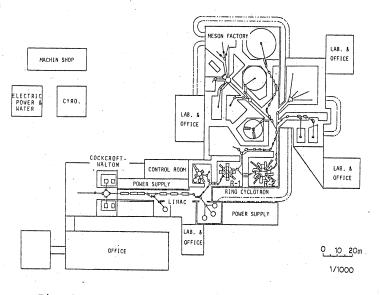


Fig. 1 Layout of the proposed accelerator complex.

Table 1

Characteristics of the cyclotrons

| | INJECTOR CYCLOTRON | lst RING | 2nd RING |
|------------------------|---|-------------|-------------|
| No. OF MAGNETIC SECTOR | 4 | 4 | 8 |
| MAGNET FRACTION | 1.0 | 0.37 | ~ 0.42 |
| SECTOR ANGLE | | 33* | ~19* |
| INJECTION RADIUS | an tha an | 1.3 m | 3.4 m |
| EXTRACTION RADIUS | 0.65 m | 3.4 m | 4.7 = |
| MAGNET SAP | 18.5 cm | 8 cm | 8 cm |
| MAX. MAGNETIC FIELD | 18.5 kG(8) | 16 kG | 18.3 kG |
| K-VALUE(INJ) FOR H.I. | | 30' Me¥ | 230 Hey |
| K-VALUE(EXT) FOR H.I. | 70 MeV | 230 MeV | 460 MeV |
| MAGNET WEIGHT | 160 Tan | 1200 Ton | 1600 Ton |
| MAIN COIL POWER | 200 kW | 400 kW | 600 kW |
| No. OF TRIMMING COILS | 5 | 30 | 60 |
| TRIMMING COIL POWER | 20 kW | 150 kW | 200 kW |
| No. OF CAVITY | 2 | 2 | 4 |
| RF FREQUENCY | 20 v 32 MHz | 20 ~ 32 MHz | 20 ~ 32 MHz |
| MAXIMUM VOLTAGE | 50 kV | 400 kV | 500 kV |
| RF POWER | 30 kW = 2 | 150 kW = 2 | 200 kW × 4 |

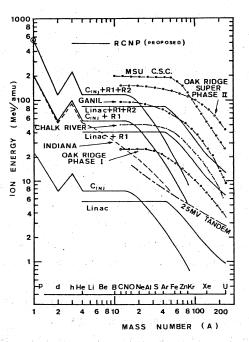


Fig. 2 Expected maximum energies
of various ions for this proposal
and several major projects.
C_{inj} : injector cyclotron.
Rl : lst ring. R2 : 2nd ring.

1991 (S. 1997) (S. 1997)

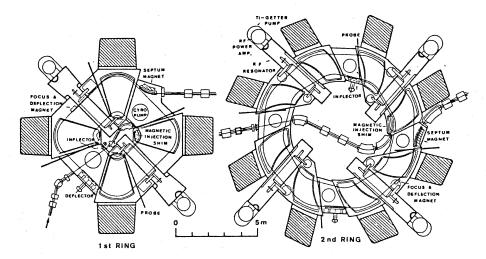
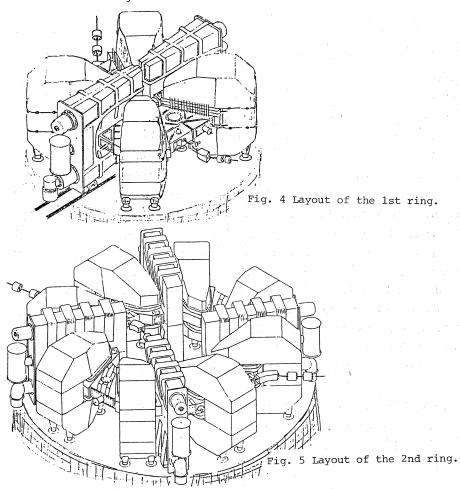


Fig. 3 Plan view of the 1st and 2nd ring.



inflector. Each extraction system of the ring consists of electrostatic deflector, septum magnet and auxiliary focus-deflection magnet.

A 1/3.5 scale model magnet of the 1st ring and a 1/4 scale model magnet of the 2nd ring are used to study various magnetic field properties⁵⁾. Preliminary analysis based on the measured magnetic field shows a good agreement with the prediction of the modified Spy-Ring code⁶⁽⁷⁾²⁾ which was used with the code TRIM on the initial design of this proposal. However several corrections on the shape of the sector must be done for the 2nd ring to accelerate protons up to 550 MeV. Studies on injection and extraction systems of the rings are being also studied with these model magnets⁸⁾.

A preliminary study of variable frequence single gap cavities for the 1st and 2nd ring was done with 1/10 scale models. Each model covers the proposed frequency range of model ($200\sqrt{3}20$ MHz). These radially offset single gap cavities with tuning plate, shown in Fig. 3, produce radially increasing RF voltage⁹.

Fig. 4 and Fig. 5 show the layout of the 1st and the 2nd ring respectively. The Details of the design studies $^{4)5)8)9)}$ are presented at this symposium.

References

 RCNP-P-16 ('77) 28, Report of Research Center for Nuclear Physics, Osaka (in Japanese).

Proc. 2nd Sym. on Accelerator Science and Techonology, at INS Tokyo, ('78) 303-306.

- I. Miura, T. Yamazaki, A. Shimizu, M. Inoue, T. Saito, K. Hosono, T. Itahashi, M. Kondo and S. Yamabe, IEEE Trans NS-26, <u>2</u>, 2074-2077 ('79)
- I. Miura, T. Yamazaki, A. Shimizu, M. Inoue, T. Saito, K. Hosono, T. Itahashi, M. Kondo and S. Yamabe, IEEE Trans NS-26, 3, 3692-3694 ('79)
- 4) M. Inoue, T. Itahashi and I. Miura, Injector Cyclotron Concepts, in these proceedings
- .5) K. Hosono, K. Enoki and I. Miura, Model Studies for the Magnets of the Ring Cyclotron Project in RCNP, in these proceedings
 - 6) M.M. Gordon, Ann. of Phys. 50, 571-597 ('68).
 - 7) M.M. Gordon, Nucl. Instr. and Meth. 83, 267-271 ('70).
 - T. Itahashi, A. Shimizu and I. Miura, Injection System for Ring Cyclotron (1), in these proceedings
 - 9) T. Saito, H. Tamura and I. Miura, RF Systems for the Ring Cyclotron Project in RCNP, in these proceedings